





National Motor Replacement Program

Energy Efficiency Services Limited (EESL) – Who We Are

EESL is a joint venture company of four Public Sector Enterprises of Ministry of Power, Govt. of India



- NTPC Limited (India's Largest Power Generating Company | Market Cap as on 1st March 2016 – US \$15.5 billion)
- Rural Electrification Corporation Limited (Market Cap as on 1st March 2016 – US \$2.4 billion)
- Power Finance Corporation Limited (Market Cap as on 1st March 2016 – US \$3.1 billion
- Power Grid Corporation of India Limited (India's Largest Power Transmission Company | Market Cap as on 1st March 2016 – US \$10.7 billion
- A public Energy Service Company (ESCO) under Ministry of Power
- Established in the year 2009
- 100% share holding with Public Sector Enterprises
- Board of Directors represented by Ministry of Power and Bureau of Energy Efficiency (BEE)

Programs



NATIONAL UJALA

Total LEDs distributed as on 21 MAR 2018 09:42









STREETLIGHT NATIONAL PROGRAMME

Total Streetlight Completed as on Date: 21-03-2018

51,37,386

29,27,32,242









270.49 kWh



346.1 MW

"MOTOR REPLACEMENT PROGRAM"

"Save Energy For Better Tomorrow"









MEEP











Need for the National Motor Replacement Program

- About 90% 95% installed motors are of IE1 or IE0 base, which are typically energy inefficient.
- Recent DIPP Quality Control Order necessitates all new motors (imported or domestically produced) to be minimum IE2 compliance.
- India can leap frog to best available IE3 motors (new addition as well as replacing old ones).
- EESL brings first voluntary Motor Replacement Program to accelerate the CHANGE.
- End users to benefit from electricity consumption and extended warranty period.



Program Design Characteristics

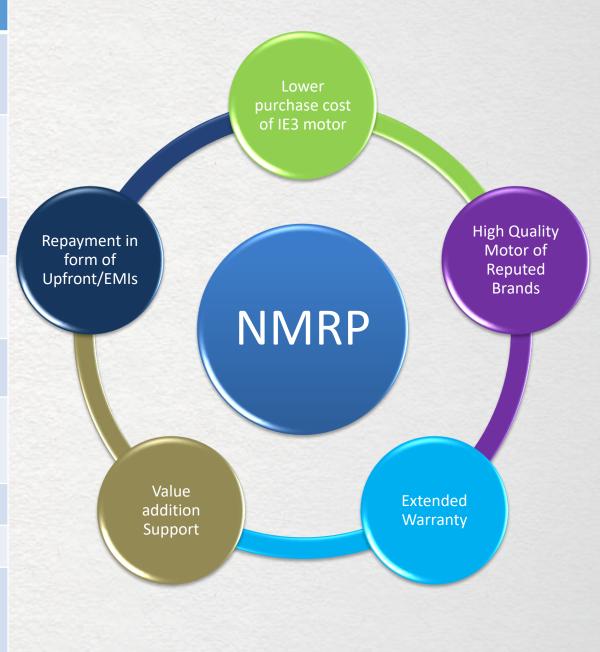
- Program Administrator: EESL
- Target Group: Industries and Commercial Establishments.
- **Project Duration**: 3 years
- Procurement: Open bidding process by EESL as per defined technical specifications.
- Warranty : 3 years from the date of Supply.
- Supply & Installation: Supply by EESL, Installation by industries.
- Procurement of **120,000** IE3 motors in First Phase.
- Dedicated Web Portal for Program Management.
- Old Motors disposal to be taken care by End Customer.
- Financial Model :
 - ESCO Model a. Upfront Investment by EESL.
 - b. Repayment through Equal Quarterly Instalment (EQI) for 3 years from Mentioned Energy Saving.
 - PMC Model a. Investment by End Customer.
 - b. EESL Provides PMC Support with one time Consultancy Fee (About 10 % of Project Cost).

| Motor Size (kW) of IE-3 | Target Numbers for |
|-------------------------|--------------------|
| Specification | Replacement |
| 1.1 | 15,000 |
| 1.5 | 15,000 |
| 2.2 | 15,000 |
| 3.7 | 15,000 |
| 5.5 | 15,000 |
| 7.5 | 15,000 |
| 11.0 | 10,000 |
| 15.0 | 10,000 |
| 22.0 | 10,000 |



Program Design Characteristics

| Particulars | Conventional Model | EESL Model | | |
|------------------------------------------|--------------------------------------------|---------------------------------------------------------------------------|--|--|
| Motor Type | IE 1 or Less (Sub- standard efficiency) | IE 3 (High Efficiency Class) | | |
| Pricing | Retail/Supply Price by Supplier | Avg. 35 % Reduction from Retail/Supply price | | |
| Procurement Process | By Client | By Open Bidding | | |
| Price Reduction Mechanism | No | Bulk Procurement | | |
| Investment | By Client (If PMC) | By EESL (If ESCO) | | |
| Repayment to EESL | | Through Instalments from Monetised Energy saving or Upfront Payment | | |
| Warranty | 18 Months | 36 Months | | |
| Installation | By Client | By Client | | |
| Other Value Added Services (Optional) | | Motor Load Survey Technical training National Dash Board | | |





Technical Details

Motor efficiency

• IE 3 Class as per IS 12615

Pole & Mounting

• 4 Pole, Foot Mounting

Operating Parameters

- 3 Phase, Squirrel Cage, Induction Motor,
- 415 V (+/- 10%), 50 Hz (+/- 5%)

Applications

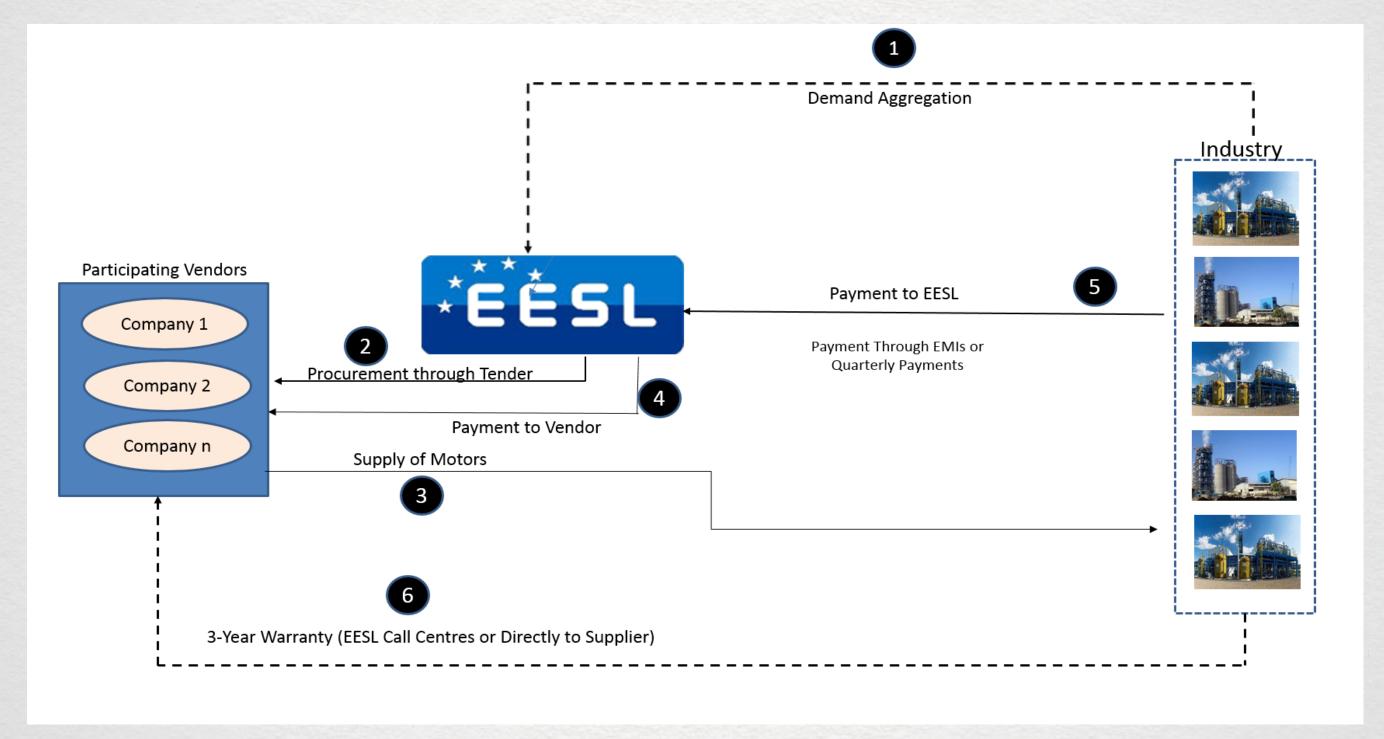
- Pump, Fans & Blowers, Compressors, etc.
- (Compatible with VFD)

Directly/ Non-directly coupled with load

| S.No. | Rating (kW) | Frame Size |
|-------|-------------|------------|
| 1 | 1.1 | 90 S |
| 2 | 1.5 | 90 L |
| 3 | 2.2 | 100 L |
| 4 | 3.7 | 112 M |
| 5 | 5.5 | 132 S |
| 6 | 7.5 | 132 M |
| 7 | 11 | 160 M |
| 8 | 15 | 160 L |
| 9 | 22 | 180 L |



Operating Model of the Program



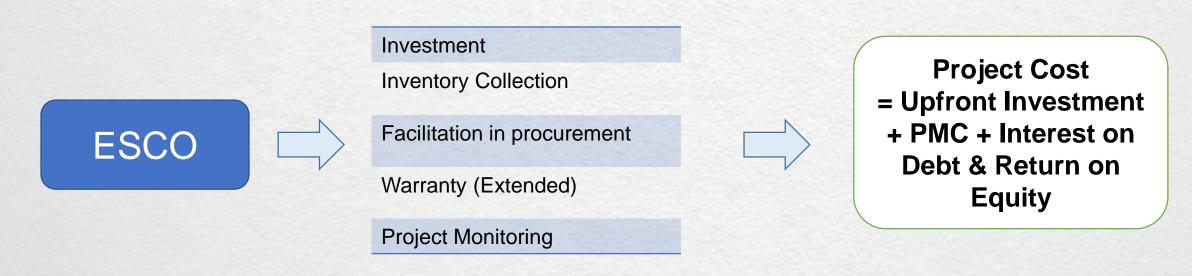


EESL's Business Models

• Model 1:- If 100% investment is made by customer,



Model 2:- If 100% Investment by EESL





Case Situation (for One Motor, 7.5 kW)

| S. No. | Old Motor Efficiency Class | Output Power (kW) | Efficiency (in %) | Loading (in %) | Quantity (in Nos.) | | Annual Energy Consumption - Baseline (kWh) | New Motor Efficiency Class | Efficiency (in %) | Annual Energy Consumption - Post Replacement (kWh) | Annual Energy Savings (kWh) |
|--------|-------------------------------------|-------------------------|----------------------|-------------------|-----------------------|------|-----------------------------------------------------|----------------------------------|----------------------|----------------------------------------------------|-----------------------------|
| 1 | IE1 | 1.1 | 75.00% | 70% | • | 7000 | | IE3 | 84.10% | | |
| 2 | IE1 | 1.5 | 77.20% | 70% | • | 7000 | | IE3 | 85.30% | | |
| 3 | IE1 | 2.2 | 79.70% | 70% | | 7000 | | IE3 | 86.70% | - | |
| 4 | IE1 | 3.7 | 82.70% | 70% | • | 7000 | | IE3 | 88.40% | - | |
| 5 | IE1 | 5.5 | 84.70% | 70% | • | 7000 | | IE3 | 89.60% | • | • |
| 6 | IE1 | 7.5 | 86.00% | 70% | 1 | 7000 | 42,733 | IE3 | 90.40% | 40,653 | 2,080 |
| 7 | IE1 | 11 | 87.60% | 70% | | 7000 | | IE3 | 91.40% | • | |
| 8 | IE1 | 15 | 88.70% | 70% | | 7000 | | IE3 | 92.10% | | |
| 9 | IE1 | 22 | 89.90% | 70% | • | 7000 | | IE3 | 93.00% | | |
| | | | 83.50% | | 1 | | 42,733 | | 89.00% | 40,653 | 2,080 |

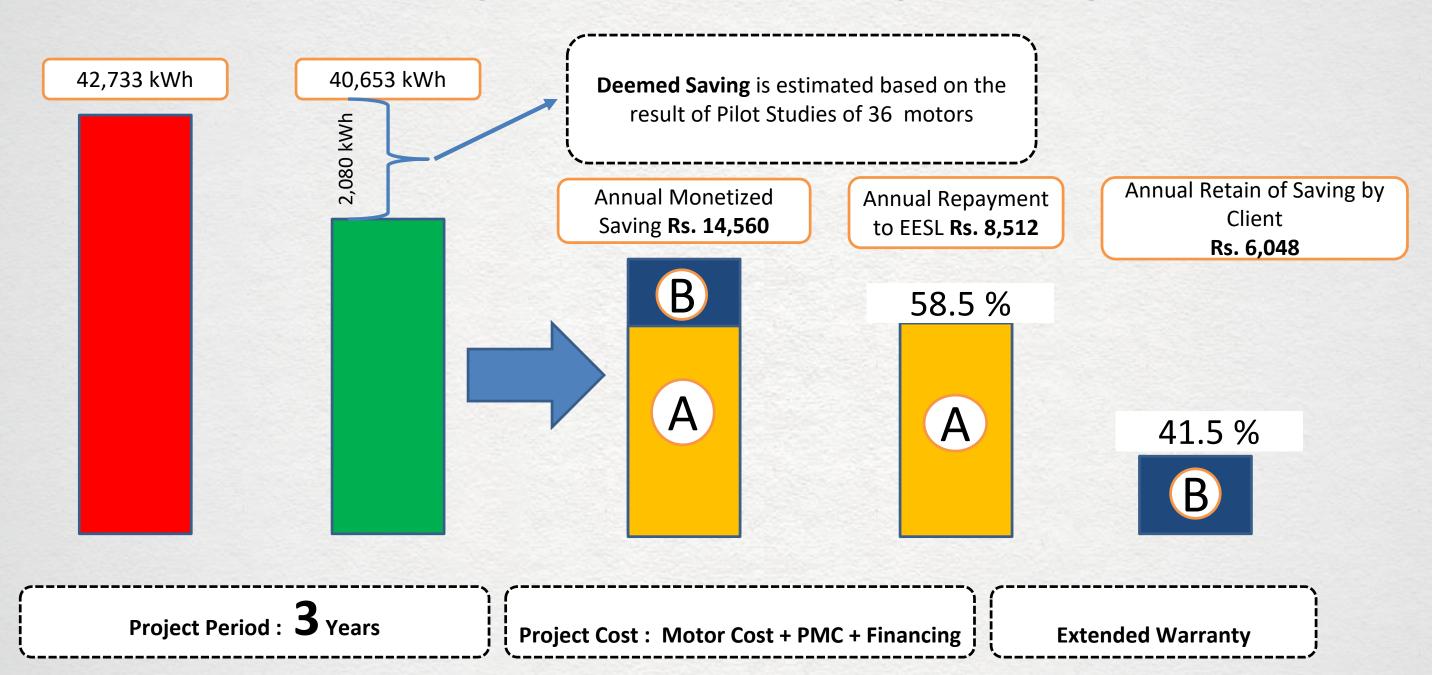


Repayment through PMC Mode

| S. No. | Particular(s) | Unit | Value |
|--------|---------------------------------------------|---------------|--------|
| 1 | Total Quantity of Motor(s) across ratings | No. | 1 |
| 2 | Estimated Energy Savings | kWh per annum | 2,080 |
| 3 | Grid Power Cost | Rs. per kWh | 7.00 |
| 4 | Energy Savings per Annum | Rs. per annum | 14,559 |
| 5 | Capital Cost of Motor(s) | Rs. | 15,926 |
| 5 | (including transportation) | NS. | |
| 6 | EESL PMC @ 10% | Rs. | 1,593 |
| 7 | Capital Cost of Motor(s) | | 17,519 |
| | (including transportation and EESL PMC) | | 17,519 |
| 8 | GST @ 18% | Rs. | 3,153 |
| 9 | Estimated Total Project Cost of the project | Rs. | 20,672 |
| 10 | Payback (Project cost / annual savings) | Years | 1.20 |



Repayment through Monetized Energy Saving





Repayment through ESCO Mode

| S.I | Head | Unit | Value |
|-----|---------------------------------------------------------------|-------------|--------|
| 1 | Total Volume of motors across ratings | No. | 1 |
| 2 | Estimated Energy Savings | kWh | 2080 |
| 3 | Fixed Tariff, | Rs./kWh | 7.00 |
| 4 | Yearly Cost Savings from electricity | Rs. | 14559 |
| 5 | Material Cost | Rs. | 15,926 |
| 6 | EESL PMC fee | Rs. | 1,593 |
| 7 | Price of Motors Including PMC | Rs. | 17,519 |
| 8 | Equity Portion of Financing | Rs. | 3,504 |
| 9 | Total Return on Equity | Rs. | 1,491 |
| 10 | Debt portion of Financing | Rs. | 14,015 |
| 11 | Total Debt Interest received | Rs. | 2,630 |
| 12 | Total Repayment made by Motor Buyer (towards Debt and Equity) | Rs. | 21,640 |
| 13 | GST @18 | Rs. | 3,895 |
| 14 | Net Repayment by motor buyer | Rs. | 25,535 |
| 15 | Contract Period | years | 3.00 |
| 16 | Yearly payout to EESL | Rs./yr | 8,512 |
| 17 | EESL Share | % | 58.50 |
| 18 | EESL Quaterly repayment | Rs./Quarter | 2,128 |
| 19 | No. of repayments | No. | 12 |
| 20 | Payback | Years | 1.49 |



Illustration of Deemed Saving

• EESL has been conducted the pilot study of 36 IE3 motors at

M&M

Surat Textile
Cluster

Jamnagar Brass Cluster Ahmedabad
Chemical Cluster

Application wise Saving

| S.No. | Application | Avg. Saving (%) |
|-------|----------------|-----------------|
| 1 | Pump | 11 |
| 2 | Fan & Blower | 10 |
| 3 | Compressor | 15 |
| 4 | Processing M/c | 10 |



Pricing after 1st Bidding

| S.No. | Rating (kW) | Typical Market Price/Motor (Rs.) | EESL Price/Motor (Rs.) | Deviation in Price (%) |
|-------|----------------|-------------------------------------------|------------------------------|------------------------|
| 1 | 1.1 | 7625 | 5159 | -32.34 |
| 2 | 1.5 | 8388 | 6250 | -25.49 |
| 3 | 2.2 | 11002 | 7466 | -32.14 |
| 4 | 3.7 | 14051 | 9463 | -32.65 |
| 5 | 5.5 | 19584 | 13143 | -32.89 |
| 6 | 7.5 | 23018 | 15538 | -32.5 |
| 7 | 11 | 47045 | 25070 | -46.71 |
| 8 | 15 | 49223 | 30574 | -37.89 |
| 9 | 22 | 64688 | 39859 | -38.38 |
| | | -34.55 | | |

CG

BBL

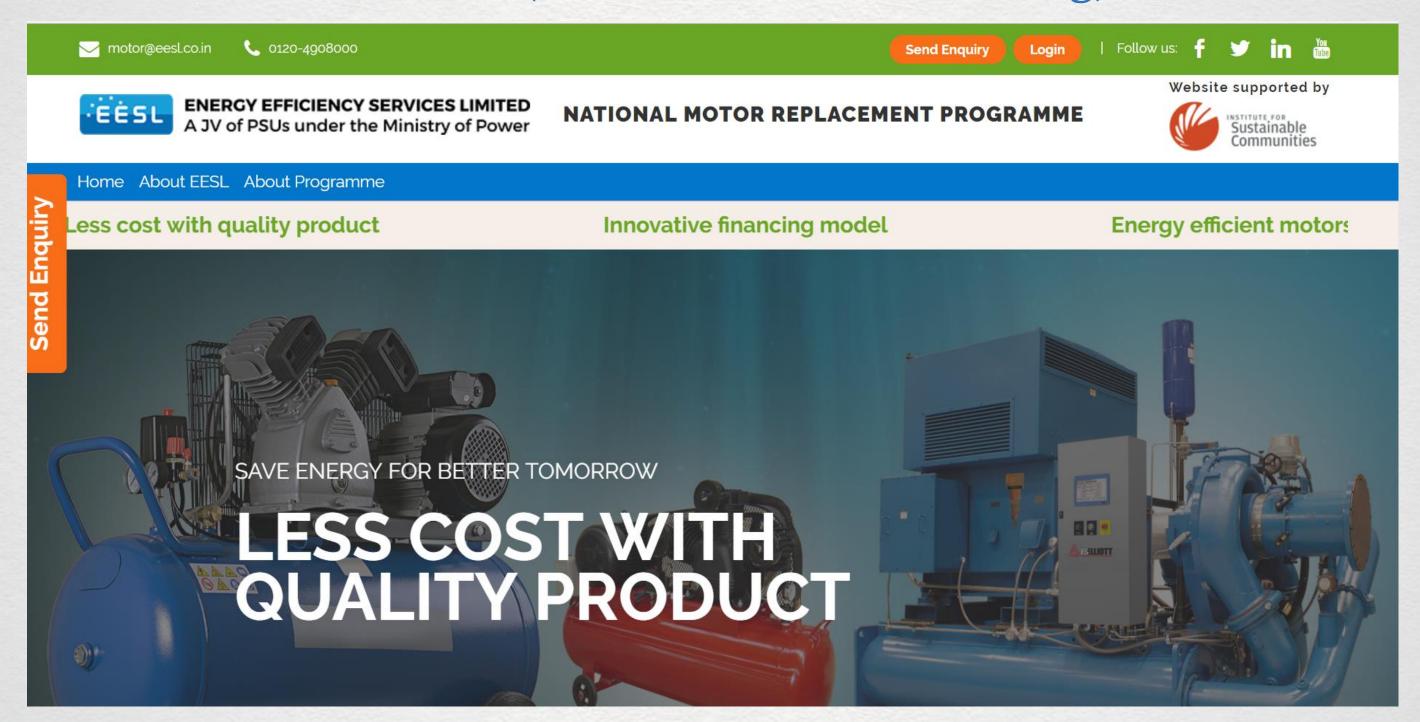
Siemens

ABB

LHP



Dedicated web Portal (www.motor.eeslindia.org)



Contact Us:

Nand Kishor Jha

Energy Efficiency Services Limited

(A Joint Venture of PSUs of Ministry of Power, Govt. of India)

A-13, IWAI Building, 4th Floor, Sector - 1 Noida – 201301, Uttar Pradesh, India

Website: www.eeslindia.org

Phone: +91 120 490 8000 (Ext 644)

Fax: +91 120 4908099

Email.- nkjha@eesl.co.in